Constraints on the Density Dependence of the Symmetry Energy

M. B. Tsang (曾敏兒),^{1,2} Yingxun Zhang (张英逊),^{1,3} P. Danielewicz,^{1,2} M. Famiano,⁴ Zhuxia Li (李祝霞),³ W. G. Lynch (連致標),^{1,2} and A. W. Steiner^{1,2}

¹Joint Institute of Nuclear Astrophysics and National Superconducting Cyclotron Laboratory, Michigan State University,

East Lansing, Michigan 48824, USA

²Physics and Astronomy Department, Michigan State University, East Lansing, Michigan 48824, USA

³China Institute of Atomic Energy, P.O. Box 275 (18), Beijing 102413, People's Republic of China

⁴Physics Department, Western Michigan University, Kalamazoo, Michigan 49008, USA

(Received 16 November 2008; published 24 March 2009)

Collisions involving ¹¹²Sn and ¹²⁴Sn nuclei have been simulated with the improved quantum molecular dynamics transport model. The results of the calculations reproduce isospin diffusion data from two different observables and the ratios of neutron and proton spectra. By comparing these data to calculations performed over a range of symmetry energies at saturation density and different representations of the density dependence of the symmetry energy, constraints on the density dependence of the symmetry energy at subnormal density are obtained. The results from the present work are compared to constraints put forward in other recent analyses.

DOI: 10.1103/PhysRevLett.102.122701

The nuclear symmetry energy, which describes the difference between the binding energy of symmetric matter, with equal proton (Z) and neutron (N) numbers, and that of pure-neutron matter, governs important properties of nuclei and neutron stars [1,2]. In nuclei, the symmetry energy and the Coulomb energy define the binding energy minimum where nuclei are stable against beta decay [3,4]. In neutron stars, the symmetry energy and its density dependence influence strongly the nature and stability of the phases within the star [5], the feasibility of direct URCA cooling processes within its interior [6], the composition [5] and the thickness of its inner crust, the frequencies of its crustal vibrations, as well as its radius [7].

The symmetry energy contribution to the energy per nucleon in uniform matter can be written as $E_{\delta} =$ $S(\rho)\delta^2$, where the asymmetry $\delta = (\rho_n - \rho_p)/\rho$ and ρ_n , ρ_p and ρ are the neutron, proton and nucleon densities, and $S(\rho)$ describes the density dependence of E_{δ} . Summing the contributions from the symmetry energy and the energy per nucleon of symmetric matter, $E(\rho, \delta) = E_0(\rho, \delta)$ $(0) + E_{\delta}$, provides the total energy per nucleon [i.e., the equation of state (EOS)] of cold matter. Both symmetry and total binding energy in the nuclear semiempirical binding energy formulas reflect averages of E_{δ} over the densities of nuclei [3]. The values of surface and volume symmetry energy terms obtained over fits of such a formula to measured masses provide some sensitivity to the density dependence of $S(\rho)$ near saturation density [3,4]. Giant dipole resonances, low-lying electric dipole excitations, charge exchange spin-dipole excitations and the difference between neutron and proton matter radii may also provide sensitivity to the density dependence of $S(\rho)$ down to around 0.1 fm⁻³ [8–13].

Nuclear collisions can produce large transient density variations. Significant constraints on the symmetric matter

PACS numbers: 25.70.Mn, 21.65.Ef, 24.10.Lx, 25.70.Pq

equation of state at $1 \le \rho/\rho_0 \le 4.5$ have been obtained from measurements of collective flow [14] and kaon production [15]. More recently, the symmetry energy has been probed at subsaturation densities $(0.4 \le \rho/\rho_0 \le 1.2)$ in collisions via measurements of isospin diffusion [16,17], and of double ratios involving neutron and proton energy spectra [18]. These two observables largely reflect the transport of nucleons under the influence of nuclear mean fields and of the collisions induced by the residual interactions, both of which can be described by transport theory. Using a Boltzmann-Uehling-Uhlenbeck (BUU) transport model, IBUU04, a reasonable description of isospin diffusion data with a symmetry energy of approximate form $S(\rho) \approx 31.6(\rho/\rho_0)^{\gamma}$ with $\gamma = 0.69-1.1$, has been obtained [19]. The double ratios of neutron and proton energy spectra [18], however, have not been adequately described by the IBUU04 model [20].

In this Letter, we show that both the isospin diffusion and neutron to proton ratios observables can be described by the improved quantum molecular dynamics (ImQMD) transport model. Detailed description of the model and its application to the double ratio data can be found in Ref. [21]. For brevity, we limit our discussion here to the parameterization of the symmetry energy used in our calculations, which is of the form

$$S(\rho) = \frac{C_{s,k}}{2} \left(\frac{\rho}{\rho_0}\right)^{2/3} + \frac{C_{s,p}}{2} \left(\frac{\rho}{\rho_0}\right)^{\gamma_i},$$
 (1)

Unless indicated otherwise, the kinetic and potential parameters are $C_{s,k} = 25$ MeV, $C_{s,p} = 35.2$ MeV and the symmetry energy at saturation density, $S_0 = 30.1$ MeV.

Both the QMD and BUU models calculate the trajectories of nucleons, taking into account the influence of selfconsistent mean fields and nucleon-nucleon collisions via the residual interaction. The two models have been shown to provide similar predictions for one body observables [22]. However, fluctuations are averaged out by the parallel calculations in BUU involving test particles. In the QMD approach, the *N*-body equations for nucleons are solved event by event. This enhances the importance of fluctuations and correlations in QMD and provides a mechanism to calculate the production of complex nuclei. At incident energies of E/A = 50 MeV where the present studies are conducted, cross-sections for production of complex nuclei are significant and the influence of cluster production cannot be neglected [21]. This makes direct comparisons of data to QMD models more straightforward than for BUU models.

We first turn our attention to the interpretation of neutron/proton double ratio data within the ImQMD model [21]. This observable derives its sensitivity to the symmetry energy directly from the opposite sign of the symmetry potential for neutrons as compared to protons [23]. First experimental comparisons of neutron to proton spectra in Ref. [18] used a double ratio in order to reduce sensitivity to uncertainties in the neutron detection efficiencies and sensitivity to relative uncertainties in energy calibrations of neutrons and protons. This double ratio,

$$DR (Y(n)/Y(p)) = R_{n/p}(A)/R_{n/p}(B)$$
$$= \frac{dM_n(A)/dE_{c.m.}}{dM_p(A)/dE_{c.m.}} \cdot \frac{dM_p(B)/dE_{c.m.}}{dM_n(B)/dE_{c.m.}},$$
(2)

is constructed from the ratios of energy spectra, $dM/dE_{c.m.}$ of neutrons and protons for two systems A and B characterized by different isospin asymmetries. The star symbols in the left panel of Fig. 1 show the neutron-proton double ratios measured at $70^{\circ} \le \theta_{c.m.} \le 110^{\circ}$ as a function of center-of-mass (c.m.) energy of nucleons emitted from the central collisions of 124 Sn + 124 Sn and 112 Sn + 112 Sn [18].

We have performed calculations for two systems: A = 124 Sn + 124 Sn and $B = ^{112}$ Sn + 112 Sn. About 60 000 events have been simulated for each impact parameter. Within the statistical uncertainties, the double ratio observable, DR(Y(n)/Y(p)), is nearly independent of impact parameter over a range of 1 fm $\leq b \leq 5$ fm. The lines in the left panel of Fig. 1 show double ratios vs the c.m. energy of nucleons for $\gamma_i = 0.35, 0.5, 0.75, 1$ and 2 averaged over b = 1, 2, 3 fm. The computation uncertainties in Fig. 1 are statistical. Despite the large experimental uncertainties for higher energy data, these comparisons definitely rule out both very soft ($\gamma_i = 0.35$, dotted line with open diamond points) and very stiff ($\gamma_i = 2$, dotted line with closed diamond symbols) density-dependent symmetry terms. The right panel shows the dependence on γ_i of the *total* χ^2 computed from the difference between predicted and measured double ratios. We determine, to within a 2σ uncertainty, parameter values of $0.4 \le \gamma_i \le 1.05$

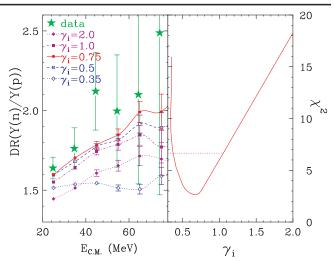


FIG. 1 (color online). Left panel: Comparison of experimental double neutron-proton ratios [18] (star symbols), as a function of nucleon center-of-mass energy, to ImQMD calculations (lines) with different density dependencies of the symmetry energy parameterized by γ_i in Eq. (1). Right panel: A plot of χ^2 as a function of γ_i .

corresponding to an increase in χ^2 by 4 above its minimum near $\gamma_i \sim 0.7$.

At subnormal density, higher symmetry energy, which enhances the emission of neutrons, are associated with decreasing γ_i . Therefore, DR(Y(n)/Y(p)) should increase with decreasing γ_i . However, in the limit of very small $\gamma_i \ll 0.35$, the system completely disintegrates. DR(Y(n)/Y(p)) decreases and approaches the limit of $N_{\text{total}}/Z_{\text{total}} = 1.2$. As a consequence of these two competing effects, the double ratio values peak around $\gamma_i \sim 0.7$.

The density dependence of the symmetry energy has also been probed in peripheral collisions between two nuclei with different isospin asymmetries by examining the diffusion of neutrons and protons across the neck that joins them. This "isospin diffusion" generally continues until the two nuclei separate or until the chemical potentials for neutrons and protons in both nuclei become equal. To isolate diffusion effects from other effects, such as preequilibrium emission, Coulomb effects and secondary decays, measurements of isospin diffusion compare "mixed" collisions, involving a neutron-rich nucleus A and a neutron-deficient nucleus B, to the "symmetric" collisions involving A + A and B + B. The degree of isospin equilibration in such collisions can be quantified by rescaling the isospin observable X according to the isospin transport ratio $R_i(X)$ [16]

$$R_i(X) = 2 \frac{X - (X_{A+A} + X_{B+B})/2}{X_{A+A} - X_{B+B}},$$
(3)

where *X* is the isospin observable. In the absence of isospin diffusion, the ratios are $R_i(X_{A+B}) = R_i(X_{A+A}) = 1$ and $R_i(X_{B+B}) = R_i(X_{B+A}) = -1$. If isospin equilibrium is

achieved, then the ratios $R_i(X_{A+B}) = R_i(X_{B+A}) \approx 0$ for the mixed systems.

Equation (3) dictates that different observables, X, provide the same results if they are linearly related [17]. The agreement of experimental isospin transport ratios obtained from isoscaling parameters, α , [16] and from yield ratios of A = 7 mirror nuclei [17], $R_7 = R_i \{X_7 =$ $\ln[Y(^{7}\text{Li})/Y(^{7}\text{Be})]$ agree, i.e., $R_{i}(\alpha) \cong R_{7}$, reflects linear relationships between α , X_7 , and the asymmetry δ of the emitting source [17]. This relationship also holds for fragments produced after sequential decays [24]. For emission at a specific rapidity y, we assume $R(\alpha) = R(\delta) = R_7$ to be valid, as has been confirmed experimentally [17,24] and theoretically for all statistical and dynamical calculations [25–27]. BUU calculations use the asymmetry of the projectile residues [16] to construct $R_i(\delta)$. In the following, we calculate δ from the asymmetry of the emitted fragments and free nucleons but our conclusions do not significantly change if fragments alone are used to calculate δ .

Experimental isospin diffusion transport ratios, $R_i(\alpha)$, plotted as shaded regions in the left panel of Fig. 2, have been obtained using Eq. (3) with isoscaling data from the asymmetric collisions of ¹²⁴Sn + ¹¹²Sn (top region) and ¹¹²Sn + ¹²⁴Sn (bottom region) scaled by the symmetric collisions of ¹²⁴Sn + ¹²⁴Sn, ¹¹²Sn + ¹¹²Sn [16]. We have performed ImQMD calculations at impact parameters of b = 5, 6, 7, and 8 fm. The lines in the left panel of Fig. 2 show the predicted isospin transport ratio $R_i(\delta)$ as a function of impact parameter b for $\gamma_i = 0.35, 0.5, 0.75, 1$, and 2. Faster equilibration occurs for smaller γ_i values which correspond to larger symmetry energies at subsaturation densities. Thus we see a monotonic decrease of the absolute value of $R_i(\delta)$ with decreasing γ_i . Cross-section esti-

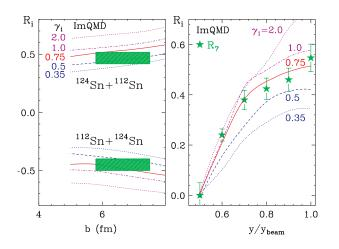


FIG. 2 (color online). Left panel: Comparison of experimental isospin transport ratios [16] (shaded regions) to ImQMD results (lines), as a function of impact parameter for different values of γ_i . Right panel: Comparison of experimental isospin transport ratios obtained from the yield ratios of A = 7 isotopes [17] (star symbols), as a function of the rapidity to ImQMD calculations (lines) at b = 6 fm.

mates suggest that the isospin diffusion data cover the impact parameter range of 5.8 to 7.5 fm [17] and the data primarily reflects contributions from impact parameters of b = 6 to 7 fm. We have performed the χ^2 analysis for both impact parameters. Compared to Fig. 1, the χ^2 minima are lower and the dependence on γ_i are steeper. Using the same 2σ criterion, the analysis brackets the regions $0.45 \le \gamma_i \le 1.0$ and $0.35 \le \gamma_i \le 0.8$ for b = 6 and 7 fm, respectively.

Unlike BUU calculations, ImQMD calculations provide predictions for fragment yields as a function of rapidity. The star symbols in the right panel of Fig. 2 represent measured values of R_7 obtained from the yield ratios of ⁷Li and ⁷Be [17] at b = 6 fm, as shown by the lines. This first calculation of the shapes and magnitude of the rapidity dependence of the isospin transport ratios R_7 reproduces the trends accurately. The corresponding χ^2 analysis with calculations at b = 6 and 7 fm favors the region $0.45 \le \gamma_i \le 0.95$.

Constraints on the exponent γ_i depends on the symmetry energy at saturation density, $S_0 = S(\rho_0)$. Increasing S_0 has the same effect on the isospin transport ratio as decreasing γ_i . To compare our results to constraints obtained from nuclear masses and nuclear structure, we expand $S(\rho)$ around the saturation density, ρ_o ,

$$S(\rho) = S_0 + \frac{L}{3} \left(\frac{\rho - \rho_o}{\rho_o} \right) + \frac{K_{\text{sym}}}{18} \left(\frac{\rho - \rho_o}{\rho_o} \right)^2 + \dots, \quad (4)$$

where *L* and K_{sym} are the slope and curvature parameters at ρ_o . For realistic parameterization of $S(\rho)$, K_{sym} is strongly correlated to *L* [4]. As the second term in Eq. (4) is much larger than the third term, we believe *L* can be determined more reliably than K_{sym} . Furthermore, the slope parameter, $L = 3\rho_0 |dS(\rho)/d\rho|_{\rho_0} = [3/\rho_0]p_0$, is related to p_0 , the pressure from the symmetry energy for pure-neutron matter at saturation density. The symmetry pressure, p_0 , provides the dominant baryonic contribution to the pressure in neutron stars at saturation density [1,11–13].

We have performed a series of ImQMD calculations at b = 6 fm with different values of γ_i and S_0 to locate the approximate boundaries in the S_0 and L plane that satisfy the 2σ criterion in the χ^2 analysis of the isospin diffusion data. The two diagonal lines in Fig. 3 represent estimates in such an effort. Examination of the symmetry energy functional formed along these boundaries, where the diffusion rates are similar but S_0 and L are different, reveal that diffusion rates predominantly reflect the symmetry energy at $\rho \approx 0.5\rho_0$ and somewhat below. Even though the sensitivity of constraints on S_0 and L to differences between m_n^* and m_p^* , and to the in-medium cross sections have not been fully explored, BUU calculations for isospin diffusion show much more sensitivity to S_0 and L than to these other quantities [28].

The dashed, dot-dashed, and solid lines centered around $S_0 = 30.1$ MeV in Fig. 3 represents L values consistent

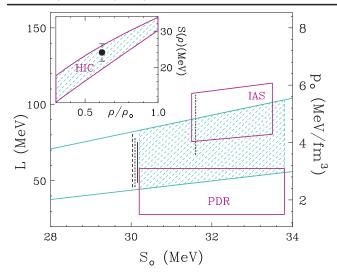


FIG. 3 (color online). Representation of the constraints on parameters S_0 and L. The right axis corresponds to the neutron matter symmetry pressure at saturation density. The region bounded by the diagonal lines represents the constraints obtained in the present work. The vertical lines at $S_0 \sim 30.1$ MeV are obtained from the constraints stemming from Figs. 1 and 2. The vertical line at $S_0 = 31.6$ MeV is from Refs. [1,19]. The lower and upper boxes are formed by the constraints from PDR data [9] and from symmetry energy analysis on nuclei [4], respectively. The inset shows the density dependence of the symmetry energy of the shaded region. The symbol in the inset represents the GDR results from Refs. [8,32].

with the analysis presented in Figs. 1 and 2. According to the Typel-Brown [29] correlation, the range of *L* values obtained in our analysis corresponds to a variation in the skin thickness of ²⁰⁸Pb of about ± 0.04 fm [2,29]. The vertical line at $S_0 = 31.6$ MeV depicts the range of *L* values obtained in Refs. [1,19] from comparisons of IBUU04 calculations to the measured isospin diffusion data in the left panel of Fig. 2. Constraints from the isoscaling analyses with statistical models in Ref. [30] are not included. Such analysis is problematic as discussed in Ref. [31].

We have included, in Fig. 3, other recent constraints in the density dependence of the symmetry energy. The lower box centered at $S_0 = 32$ MeV depicts the range of p_0 values from analyses of pygmy dipole resonance (PDR) data [9]. The values of p_0 are given in the right axis. The upper box centered at $S_0 = 32.5$ MeV depicts the constraints reported in Ref. [4] from the analyses of nuclear surface symmetry energies. The shaded region in the inset of Fig. 3 shows the density dependence of the symmetry energy of the shaded region bounded by $S_0 = 30.2$ and 33.8 MeV, the limiting S_0 values given by the PDR data [9]. The range S_0 adopted here is consistent with the finding from the charge exchange spin-dipole resonance result [10]. The giant dipole resonances (GDR) result of Refs. [8,32] is plotted as a solid circle in the inset. In summary, both isospin diffusion and double ratio data involving neutron and proton spectra have been consistently described by a quantum molecular dynamics model. The analyses of all three observables provide consistent constraints on the density dependence of the symmetry energy. The results overlap with recent constraints obtained from giant dipole resonances, pygmy dipole resonance, and mass data. Some shifts in the boundaries of the constraints can be expected with improvements in the precision of the experimental data and in the understanding of theory. Nevertheless, the consistency between the different probes of the symmetry energy suggests that increasingly stringent constraints on the symmetry energy at subsaturation density can be expected.

This work has been supported by the U.S. National Science Foundation under Grants PHY-0216783, 0456903, 0606007, 0800026, the High Performance Computing Center (HPCC) at Michigan State University, and the Chinese National Science Foundation under Grants 10675172, 10175093, 10235030.

- [1] Bao-An Li et al., Phys. Rep. 464, 113 (2008).
- [2] A.W. Steiner et al., Phys. Rep. 411, 325 (2005).
- [3] P. Danielewicz, Nucl. Phys. A727, 233 (2003).
- [4] Pawel Danielewicz et al., Nucl. Phys. A818, 36 (2009).
- [5] A. W. Steiner, Phys. Rev. C 77, 035805 (2008).
- [6] B.G. Todd-Rutel and J. Piekarewicz, Phys. Rev. Lett. 95, 122501 (2005).
- [7] J. M. Lattimer and M. Prakash, Science 304, 536 (2004).
- [8] Luca Trippa et al., Phys. Rev. C 77, 061304(R) (2008).
- [9] A. Klimkiewicz et al., Phys. Rev. C 76, 051603 (2007).
- [10] H. Sagawa et al., Phys. Rev. C 76, 024301 (2007).
- [11] C.J. Horowitz et al., Phys. Rev. Lett. 86, 5647 (2001).
- [12] J. Piekarewicz, Phys. Rev. C 69, 041301 (2004).
- [13] Satoshi Yoshida and Hiroyuki Sagawa, Phys. Rev. C 73, 044320 (2006).
- [14] P. Danielewicz et al., Science 298, 1592 (2002).
- [15] C. Fuchs, Prog. Part. Nucl. Phys. 56, 1 (2006).
- [16] M.B. Tsang et al., Phys. Rev. Lett. 92, 062701 (2004).
- [17] T.X. Liu et al., Phys. Rev. C 76, 034603 (2007).
- [18] M. A. Famiano et al., Phys. Rev. Lett. 97, 052701 (2006).
- [19] B. A. Li and L. W. Chen, Phys. Rev. C 72, 064611 (2005).
- [20] B.A. Li et al., Phys. Lett. B 634, 378 (2006).
- [21] Y. Zhang et al., Phys. Lett. B 664, 145 (2008).
- [22] J. Aichelin et al., Phys. Lett. B 224, 34 (1989)
- [23] B. A. Li et al., Phys. Rev. Lett. 78, 1644 (1997).
- [24] W.G. Lynch et al. (private communication).
- [25] M.B. Tsang et al., Phys. Rev. Lett. 86, 5023 (2001).
- [26] A. S. Botvina et al., Phys. Rev. C 65, 044610 (2002).
- [27] A. Ono et al., Phys. Rev. C 68, 051601(R) (2003).
- [28] D. Coupland et al. (private communication).
- [29] S. Typel and B.A. Brown, Phys. Rev. C 64, 027302 (2001).
- [30] D. V. Shetty et al., Phys. Rev. C 76, 024606 (2007).
- [31] S. R. Souza et al., Phys. Rev. C 78, 014605 (2008).
- [32] G. Colo, arXiv:0902.3739.